Mersin technical information, specifications, dimensions & options

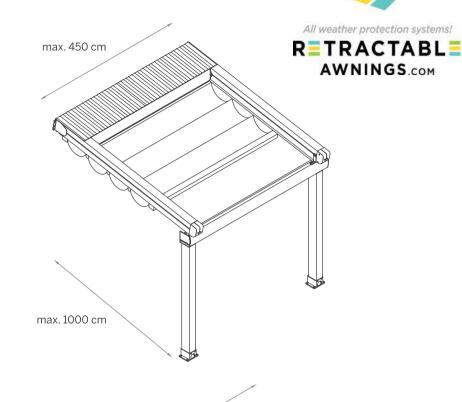
Tel (305) 628-2424 Email: info@retractableawnings.com

Tel (866) 438-2964

Email: info@retractableawnings.com

One Module

200 cm > 450 cm One Module with one motor & 2 rafters



max. 900 cm

Two Modules

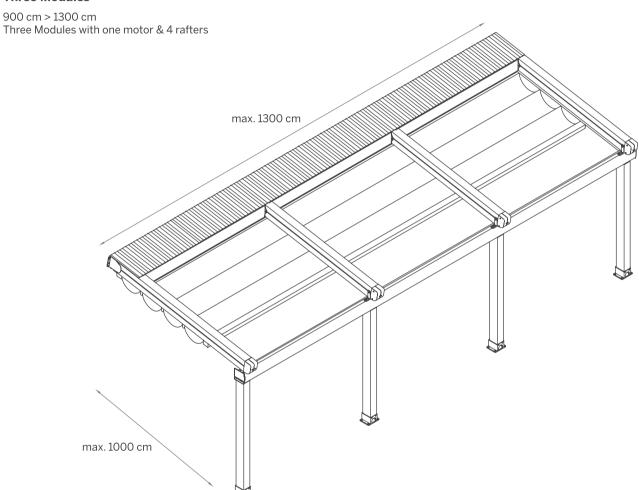
450 cm > 900 cm Two Modules with one motor & 3 rafters

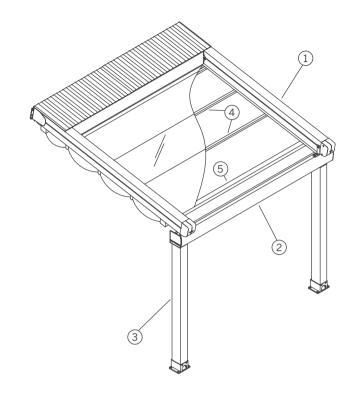
http://www.onlineconversion.com/length_common.htm All information contained in this document was provided by the manufacturer of the components for this particular model. As a fabricator/distributor, Retractableawnings.com Inc. claims no liability with respect to these documents as we are not engineers and did not complete any of the information, engineering or calculations in this document.

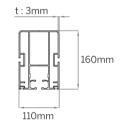
All measurements in this document are metric. To convert from metric (meters, centimeters and millimeters) to imperial (feet and inches) visit this website:

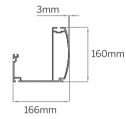
http://www.onlineconversion.com/length_common.htm

Three Modules

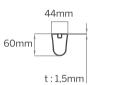














1 Rafter

2 Gutter

3 Post

4 FabricSupport (Standart)

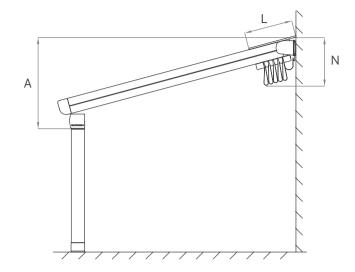
4 Fabric Support (HDD Lux)



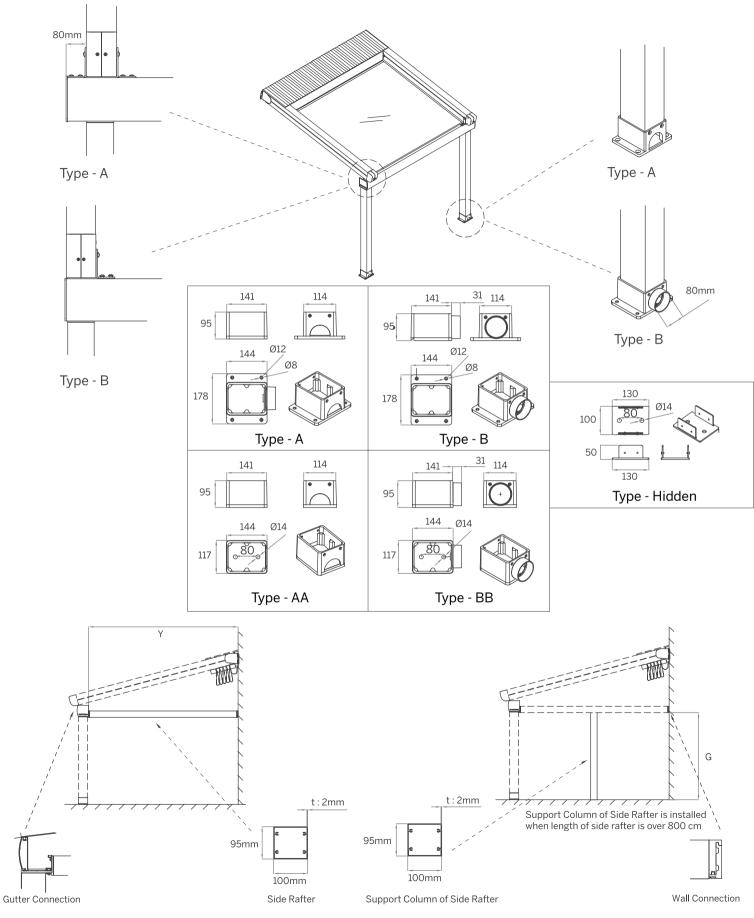
5 Puller Profile (Standart)

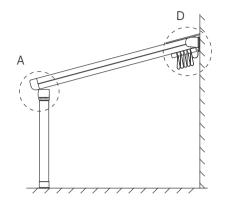


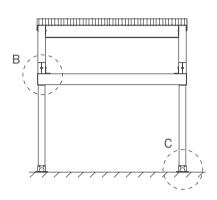
5 Puller Profile (HDD Lux)

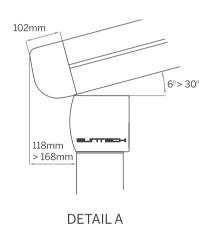


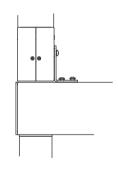
^{*}With min. inclination of 7° . Values can varry by other inclination values.

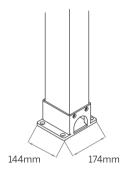






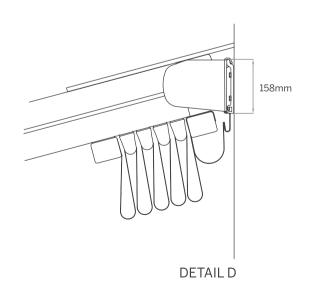


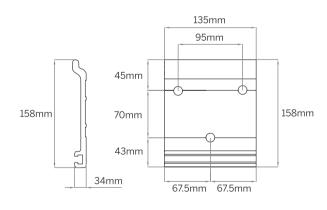




DETAIL B

DETAIL C



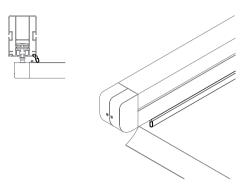


Installation Bracket



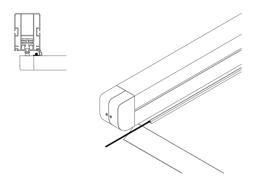
F3 Eight wheel slider

Four horizontal & four vertical rollers working together for perfectly smooth operation every time. The F3 eight wheel system is proven to remove the jamming issue that occurs with the 4 wheel system and can take loads of upto 600KG.



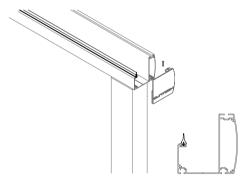
Rafter stormguard edge seal

The rafter Stormguard edge seal stops water from dripping over the side of the system by providing a soft cushioning barrier along the side of the system.



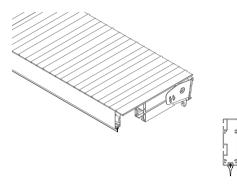
Fabric anti-drop edge cord with electrical cable

The fabric anti-drip edge cord with integrated lighting electrical cable works in conjunction with the Stormguard edge seal to prevent any water leaks over the side of the system.



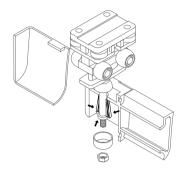
Gutter stormguard seal

The Stromguard gutter seal provides a perfect seal to prevent water leaks along the front of the system from driving rain of splashing from the gutter.



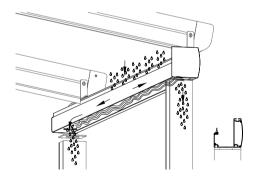
Hood stormguard seal

The Stormguard hood seal provides the perfect seal to prevent driving rain&wind coming in under the hood profiles.



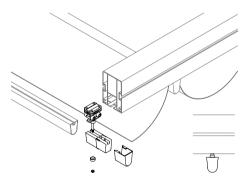
F3 slider easy clip installation

The F3 system has been designed for ease of use, to save time on installations and reduce the number of staff required. Each F3 slider can take loads of upto 600KG once in place.



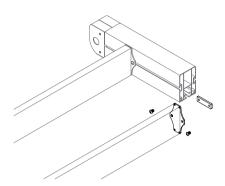
Integrated gutter & internal drainage system

The integrated gutter system provides the perfect solution for water drainage.



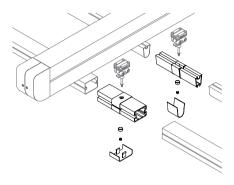
F3 slider and fabric profile assembly

The system has been designed for ease of assembly to save time on installations and reduce the number of staff required.



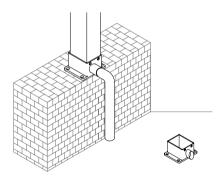
Motorbox support & hood support profile easy installation

Each support profile is easy to install and simple to adjust at the time of installation.



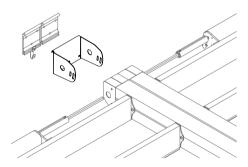
Easy clip intermediate joints (for 2 & 3 module systems)

The Easy clip intermediate joints have been designed for ease of site assembly to save time and reduce the number of staff required.



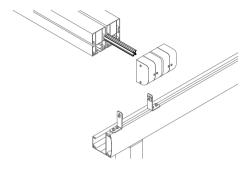
Base plate with external spout

This base plate provides a water dispersal solution.



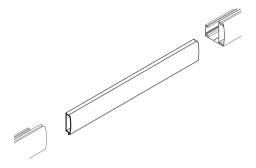
Double rafter wall bracket kit

An advanced solution for installing two rafters at once.



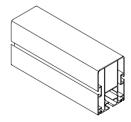
Storm channel for joining system

The storm channel is patented solution for joining two systems side by side with a waterproof join.



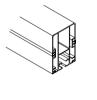
Gutter profile joining bar

A smart solution for joining the gutter profiles.



Rafter profile with side channels for easy installation

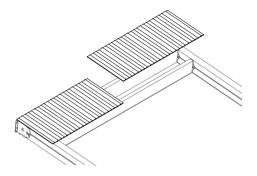
rafter profiles are designed with functional side channels for easy installation.





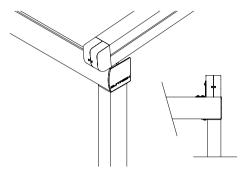
Side channel cover profile for conveyor rafters.

The cover profile is designed to complete compact view of the rafters.



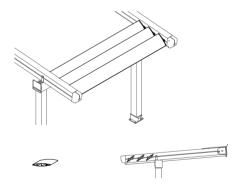
Hood profile sheets

hood profile sheets provide an attractive covering solution for the system when not in use. The low profile aesthetic design offers additional protection to the system with a chic touch.



Gutter flush with rafter

Gutter solution when the system is installed next to a wall or no overhang of the gutter is required.



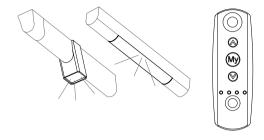
Aerofoil Louvres

The addition of Aerofoil louvres can provide added shade when the system is closed.



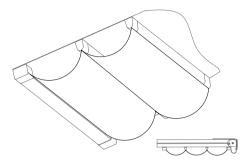
Compact 26rpm direct drive motor box

The direct drive motor system is a quick and efficient system that drives all conveyor rafters at the same time. The low profile design also allows the fabric to be stored underneath the motor which saves additional space.



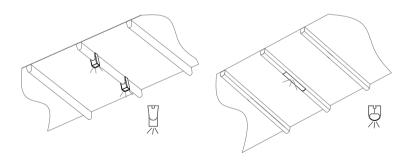
LED-TECH dimmer setup

LED-TECH dimmer lighting is an integrated lighting solution that can be added



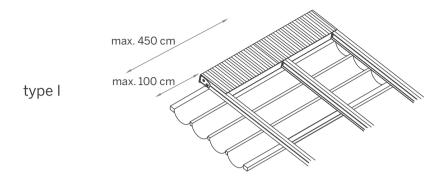
Decorative fabric under layer

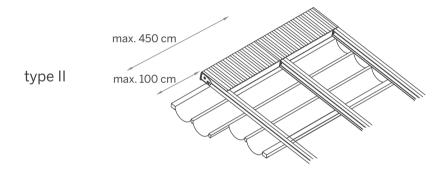
The second decorative fabric under layer of fabric can provide an elegant touch of design.

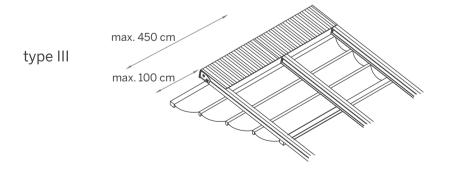


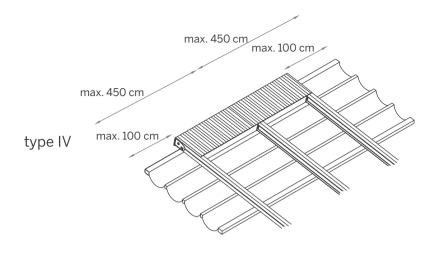
LED-TECH high powered lighting

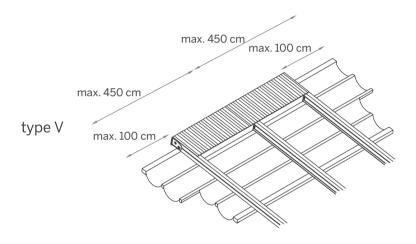
LED-TECH lighting is an integrated lighting solution that can be added

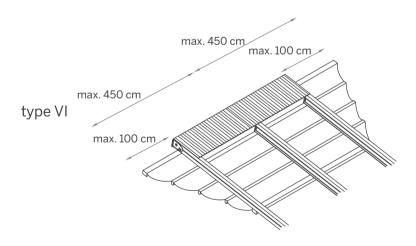








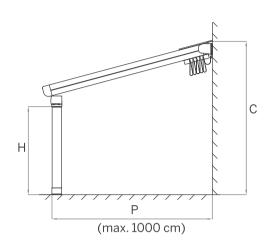


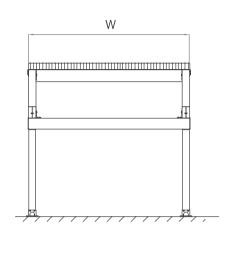


Each system is available with an optional overhang to allow the covered area to protrude past the rafter profile. Site specific overhang solutions such as stepped or wedge shapes are also an effective way to get maximum coverage for your areas.

One Module

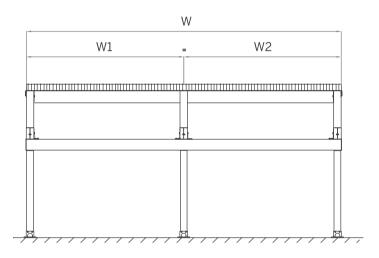
200 cm > 450 cm One Module with one motor & 2 rafters





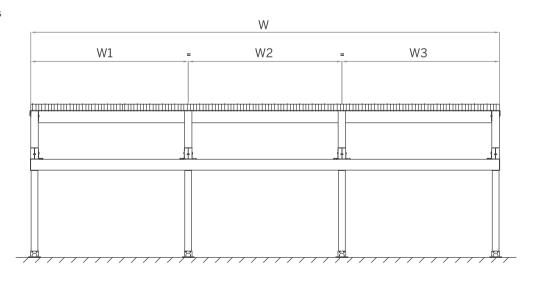
Two Modules

450 cm > 900 cm Two Modules with one motor & 3 rafters



Three Modules

900 cm > 1300 cm Three Modules with one motor & 4 rafters



Company Name: Order Reference:	Order Date: Quantity:	
DIMENSIONS		
W - Total Width		If modules are multiple and each module is in different width, please provide details (max. width for single module is 450cm, double modules 900cm, triple modules 1300cm) W 1
POWDERCOAT COLORS RAL colors Exclusive colors Texture colors RAL 9016 OGN35 ST9010 RAL 1013 OS561 ST9001 RAL 9006 OY395 ST1013 RAL 7006 OGN39 ST7039 RAL 7016 ON617 ST7016 RAL 9005 ON611 ST8019	Other	FABRIC Basic Semi Transparent WT785 / White STRW22 / White Other CR295 / Cream STRB33 / Black Xclusive Matt WTEX / White MW23 / White CRMX / Cream MC26 / Cappuccino GRYX / Grey
OPTIONALS		
STANDARD High Power Led Lighting	☐ Su	pporting Steel Structure With Post
☐ HDD LUX High Power Led Lighting	☐ Su	pporting Steel Structure With Post (Galvanized)
☐ Dimmer Kit	☐ Wa	all Installation Steel Beam
Aerofoil Louvre (Line)pc	☐ Wa	all Installation Steel Beam (Galvanized)
Side Rafterpc	☐ Ad	ditional Post Of Supporting Steel Structurepc
Support Post of Side Raftercm Quantitypc	☐ Ad	ditional Post Of Supp. Steel Str. (Galvanized)pc
Gutter Flush with Rafter (Type B-Flush Finish)	_	le Overhang (max. 100cm per side) Type (/ / / V / V / VI) ft Overhang:cm Right Overhang:cm
Additional Railpc	☐ Sto	orm Channel for Joining System & Double Rafter Wall
Cover Profile	DI	acket Kit (for Multiple Systems)
INSTALLATION BRACKET		POST INSTALLATION BASE
☐ Wall Bracket ☐ Ceiling Bracket		Type A (Arch Opening) Type AA (Without Extension) Type B (Spout) Type BB (Without Extension) Type Hidden

rev. 2-01/2018 technical catalogue

☐ ADDITIONAL NOTES & DRAWINGS ATTACHED