

Sanliurfa

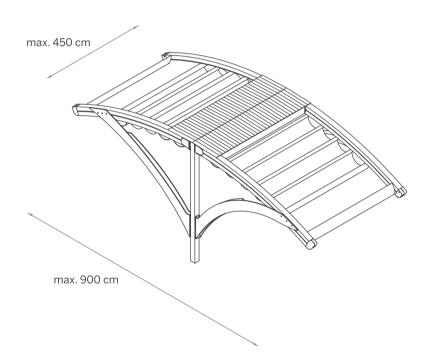
Technical information, specifications & dimensions

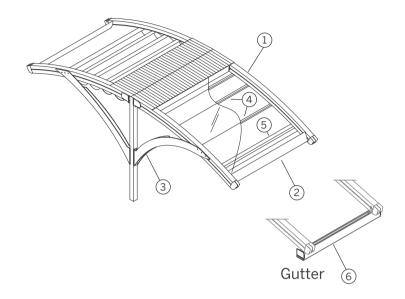


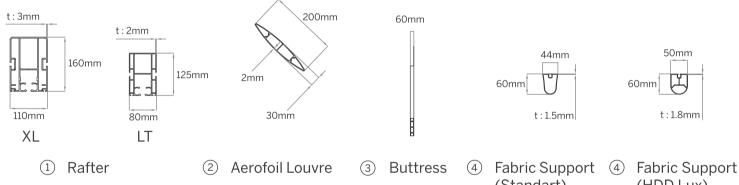


One Module

200 cm > 450 cm One Module with 2 motors & 4 rafters



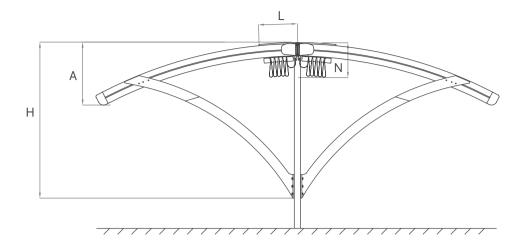




- (Standart)
- (HDD Lux)



- 5 Puller Profile (Standart)
- t:1.8mm 60mm 80mm
- 5 Puller Profile (HDD Lux)
- 3mm 160mm 166mm
- 6 Gutter



LT

		Fabric Height	Hood	Fall	Buttress Distance	Fab.Sup.Profiles
		(N*) mm	(L*) mm	(A*,**) mm	(H*) mm	pc*
Projection (P) cm	600	387	727	677	1850	16
	700	389	772	828	2000	18
	800	393	830	872	2200	20
	900	396	876	1054	2300	22

^{*} Values can varry by different radius values.

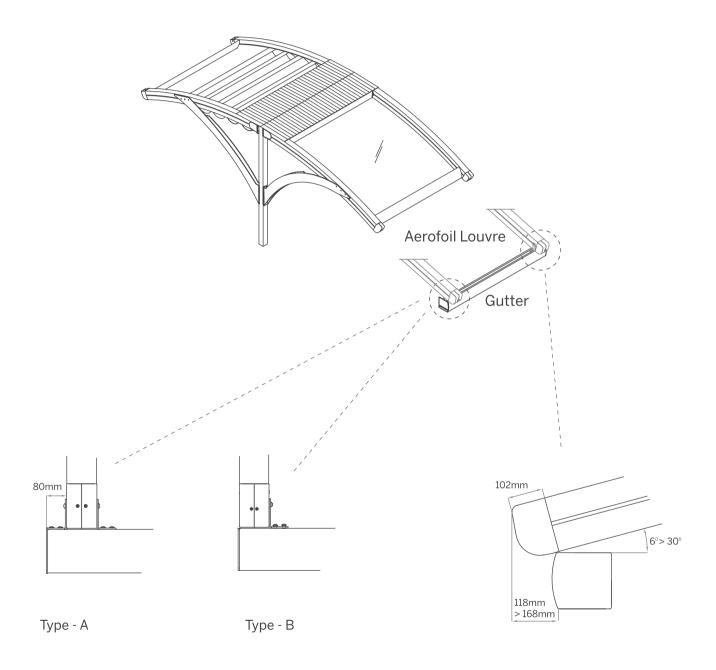
XL

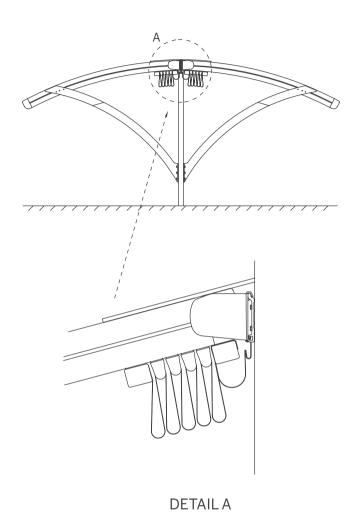
		Fabric Height	Hood	Fall	Buttress Distance	Fab.Sup.Profiles
		(N*) mm	(L*) mm	(A*,**) mm	(H*) mm	pc*
Projection (P) cm	600	412	707	706	1850	16
	700	415	745	858	2000	18
	800	418	801	952	2200	20
	900	421	857	1083	2300	22

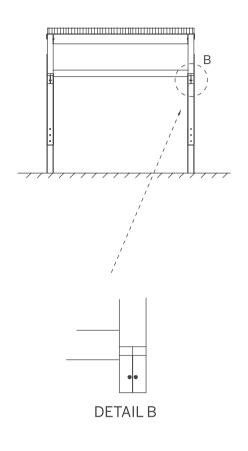
^{*} Values can varry by different radius values.

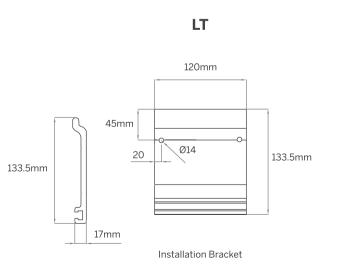
^{** +160} mm distance with optional front gutter system.

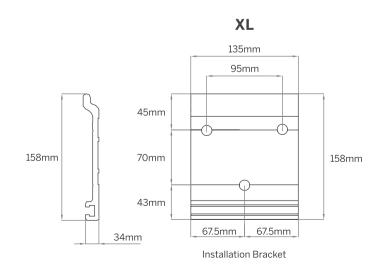
 $[\]ensuremath{^{**}}$ +160 mm distance with optional front gutter system.

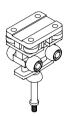






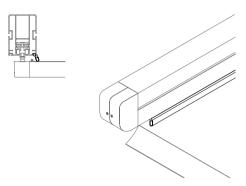






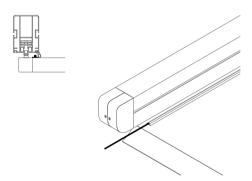
F3 Eight wheel slider

Four horizontal & four vertical rollers working together for perfectly smooth operation every time. The F3 eight wheel system is proven to remove the jamming issue that occurs with the 4 wheel system and can take loads of upto 600KG.



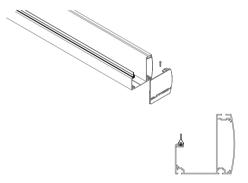
Rafter stormguard edge seal

The rafter Stormguard edge seal stops water from dripping over the side of the system by providing a soft cushioning barrier along the side of the system.



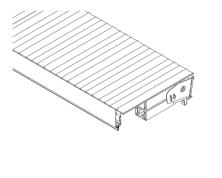
Fabric anti-drop edge cord with electrical cable

The fabric anti-drip edge cord with integrated lighting electrical cable works in conjunction with the Stormguard edge seal to prevent any water leaks over the side of the system.



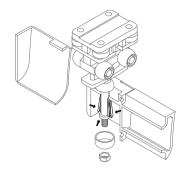
Gutter stormguard seal

The Stromguard gutter seal provides a perfect seal to prevent water leaks along the front of the system from driving rain of splashing from the gutter.



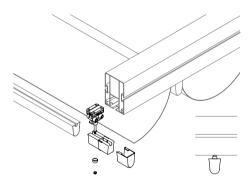
Hood stormguard seal

The Stormguard hood seal provides the perfect seal to prevent driving rain&wind coming in under the hood profiles.



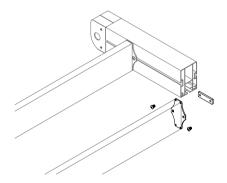
F3 slider easy clip installation

The F3 system has been designed for ease of use, to save time on installations and reduce the number of staff required. Each F3 slider can take loads of upto 600KG once in place.



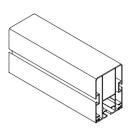
F3 slider and fabric profile assembly

The system has been designed for ease of assembly to save time on installations and reduce the number of staff required.



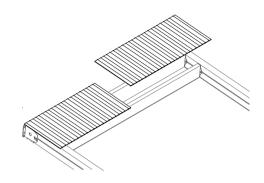
Motorbox support & hood support profile easy installation

Each support profile is easy to install and simple to adjust at the time of installation.



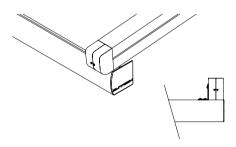
Rafter profile with side channels for easy installation

The rafter profiles are designed with functional side channels for easy installation.



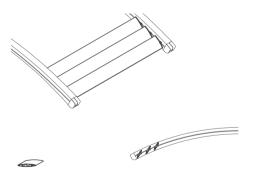
Hood profile sheets

hood profile sheets provide an attractive covering solution for the system when not in use. The low profile aesthetic design offers additional protection to the system with a chic touch.



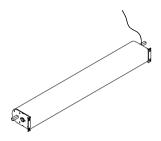
Gutter flush with rafter

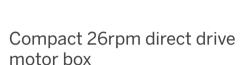
Gutter solution when the system is installed next to a wall or no overhang of the gutter is required.



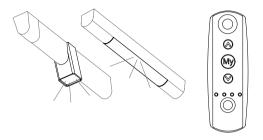
Aerofoil Louvres

The addition of Aerofoil louvres can provide added shade when the system is closed.



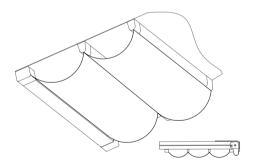


direct drive motor system is a quick and efficient system that drives all conveyor rafters at the same time. The low profile design also allows the fabric to be stored underneath the motor which saves additional space.



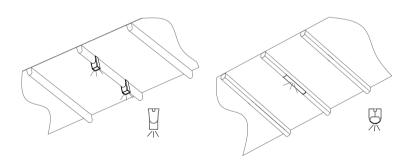
LED-TECH dimmer setup

LED-TECH dimmer lighting is an integrated lighting solution that can be added



Decorative fabric under layer

The second decorative fabric under layer of fabric can provide an elegant touch of design.

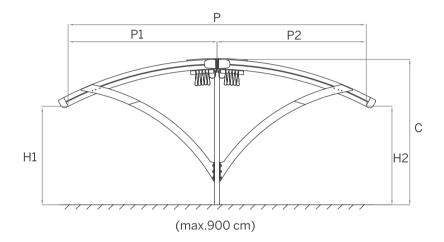


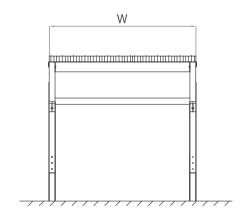
LED-TECH high powered lighting

LED-TECH lighting is an integrated lighting solution that can be added

One Module

200 cm > 450 cm One Module with 2 motors & 4 rafters





Sanliurfa order form

order form

Company Name: Order Reference:	Order Date: Quantity:			
SERIAL XL LT DIMENSIONS W - Total Width				
POWDERCOAT COLORS RAL colors Exclusive colors Texture colors RAL 9016 OGN35 ST9010 RAL 1013 OS561 ST9001 RAL 9006 OY395 ST1013 RAL 7006 OGN39 ST7039 RAL 7016 ON617 ST7016 RAL 9005 ON611 ST8019	Other	FABRIC Basic WT785 / White CR295 / Cream Xclusive WTEX / White CRMX / Cream GRYX / Grey	Semi Transparent STRW22 / White STRB33 / Black Matt MW23 / White MC26 / Cappuccino	Other
OPTIONALS STANDARD High Power Led Lighting HDD LUX High Power Led Lighting Dimmer Kit Aerofoil Louvre (Line) pc	☐ Gu	ox Buttress tter Profile pporting Steel Structure	With Post (Galvanized)	

■ ADDITIONAL NOTES & DRAWINGS ATTACHED